Export-Import analysis of Indian auto-component industry

View: 6M-FY 22

Prepared for ACMA

Strictly private and confidential

November 2021





Contents

Exec	ecutive Summary FY-20	
Exec	cutive Summary 6M:FY-21	10
Chap	apter wise detailed analysis	18
1	Chapter 40	10
2	Chapter 73	20
3	Chapter 84	2
4	Chapter 85	2:
5	Chapter 87	2;
6	Chapter 90	2ء
7	Chapter 70,72,68,83,91 & 94	2!

To navigate this report on-screen (in pdf format)

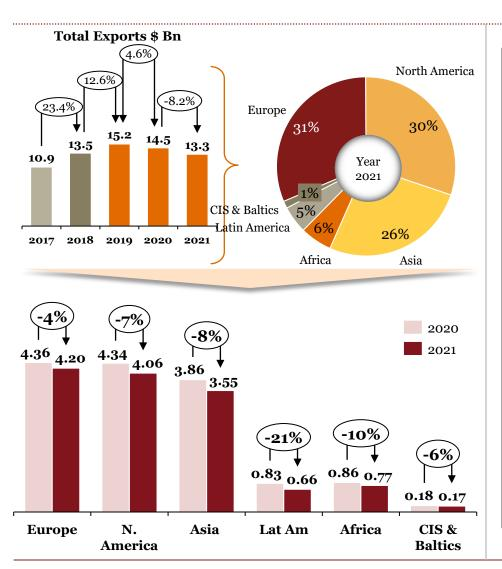
From any page – click on the section title in the header navigation bar

From this Contents page – click on the title of the section or sub-section

From the contents listing on any section divider – click on the title of the sub-section

Executive Summary FY-21

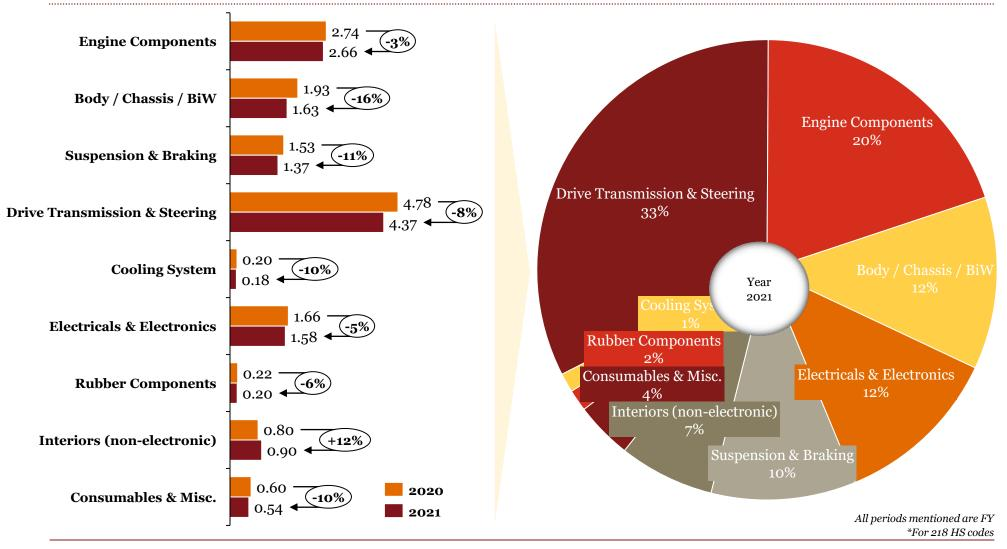
Overview of "Exports" for Indian auto component industry in FY 21



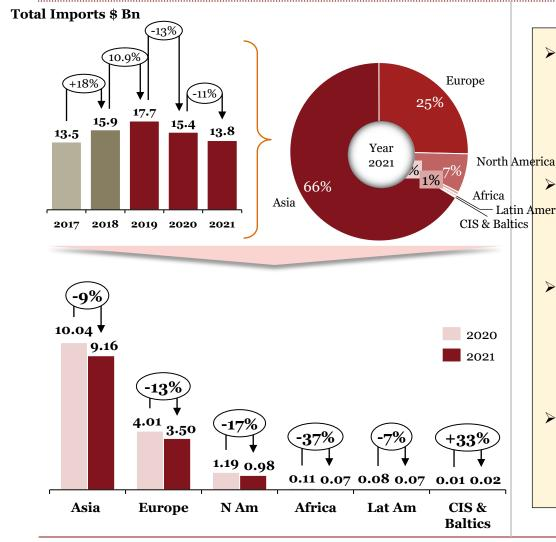
- The trade deficit decreased to ~\\$0.5B for auto components. Exports grew strongly in H2 FY21 (~2.5x of H1)
- ➤ Latin America saw the biggest drop in export among all regions due to Covid-19 restrictions; Europe and North America remain the biggest export regions accounting for 64% of exports.
- 'Drive Transmission & Steering', alongside 'Engine', remain the 2 dominant segments, accounting for 53% of exports. 'Interiors (non-electronics)' is the only segment that delivered growth.

All periods mentioned are FY *For 218 HS codes

Segmentation by product type: Exports (FY-o-FY)



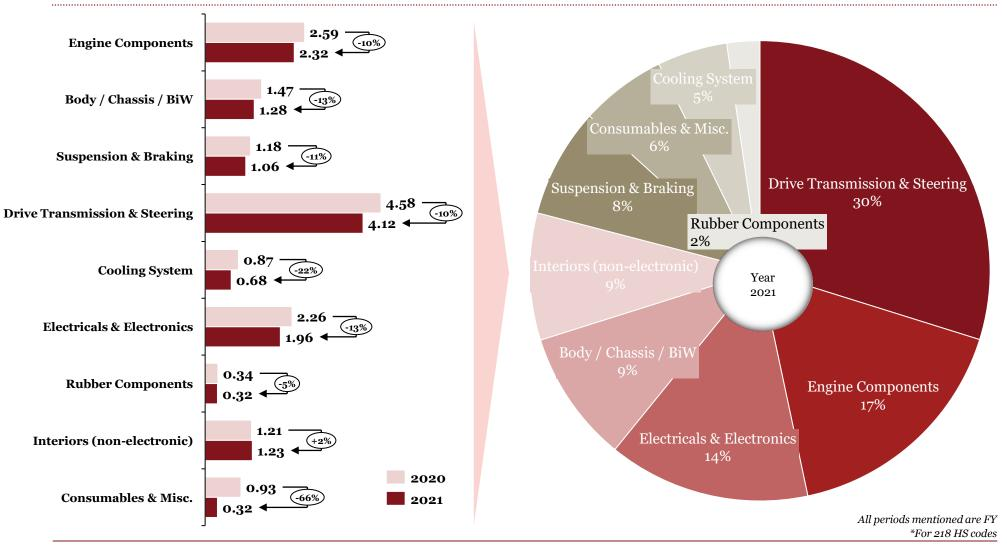
Overview of "Imports" for Indian auto component industry in FY 21



- ➤ FY21 saw a ~ 11% dip in auto components imports into India owing to decreased production, protectionist domestic policies and the pandemic weighing in on domestic demand for foreign components.
- Government's PLI scheme expected to increase Latin America exports; reduce dependency on China & Korea (account for ~42% of imports)
 - ▶ **Import share** from **China** increased ~3% on the back of higher demand for replacement and low-value products such as gear boxes and other accessories used for motor vehicles.
 - ➤ The **Asian** market constitutes **66%** of auto component imports; heavily dependent on **China** and **Thailand** for aftermarket due to low-cost advantage.

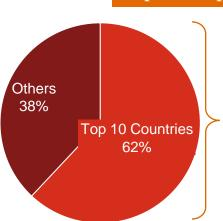
All periods mentioned are FY *For 218 HS codes

Segmentation by product type: Imports (FY-o-FY)

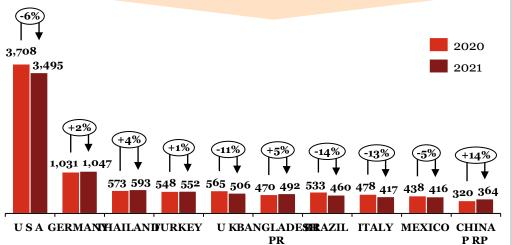


Key highlights of "Exports" & "Imports" in FY 21

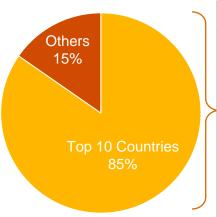
Exports - Top Countries (\$ Mn), 2021*



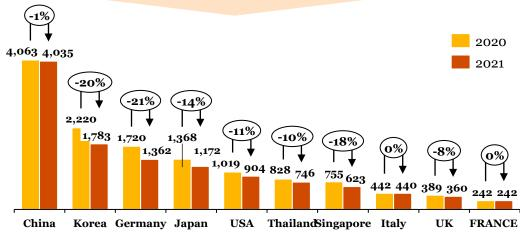
Top 10 Countries	Share of Ex-FY21	Share of Ex-FY20
USA	26%	26%
GERMANY	8%	7%
THAILAND	4%	4%
TURKEY	4%	4%
UK	4%	4%
BANGLADESH PR	4%	3%
BRAZIL	3%	4%
ITALY	3%	3%
MEXICO	3%	3%
CHINA P RP	3%	2%



Imports - Top Countries (\$ Mn), 2021*



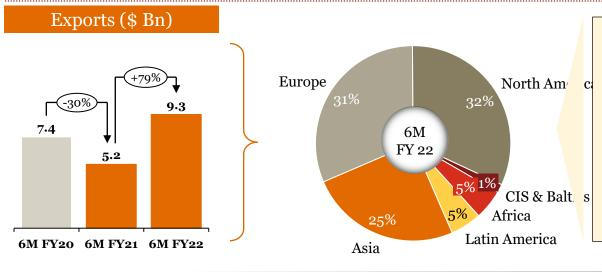
Top 10 Countries	Share of Im- FY21	Share of Im-FY20
CHINA P RP	29%	26%
KOREA RP	13%	14%
GERMANY	10%	11%
JAPAN	8%	9%
USA	7%	7%
THAILAND	5%	5%
SINGAPORE	5%	5%
ITALY	3%	3%
UK	3%	3%
FRANCE	2%	2%



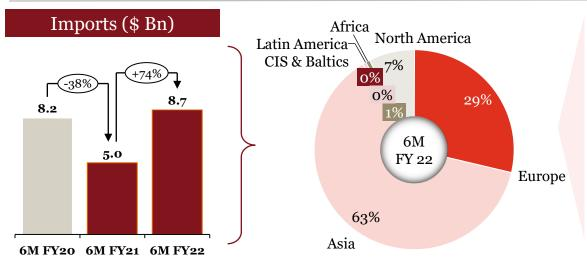
All periods mentioned are FY *For 218 HS codes

Executive Summary 6M:FY-22

6M-FY 22: Summary of 6M performance y-o-y for "Exports" and "Imports"

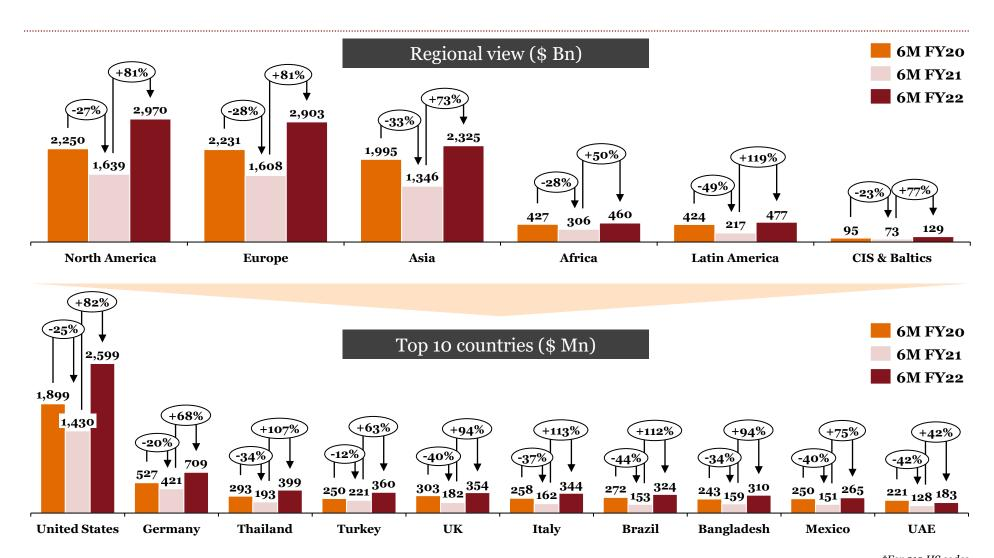


- ➤ Europe and North America remain the two primary export destinations, together accounting for ~63% of exports and both having outperformed the market average.
- African exports underperformed over the last fiscal year, as Africa was amongst the hardest hit regions by the second wave.

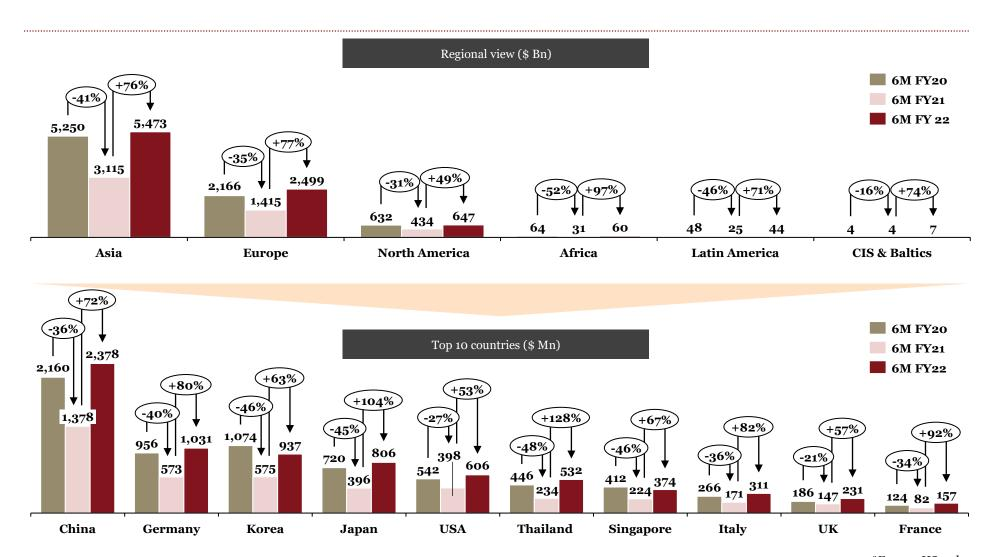


- Asian and European imports account for over 90% of all imports, both having outperformed the global average.
- North America, the third largest import destination, experienced a fall in market share, as North American imports increased by only 50% Y-o-Y, whereas the market average stands at 74%

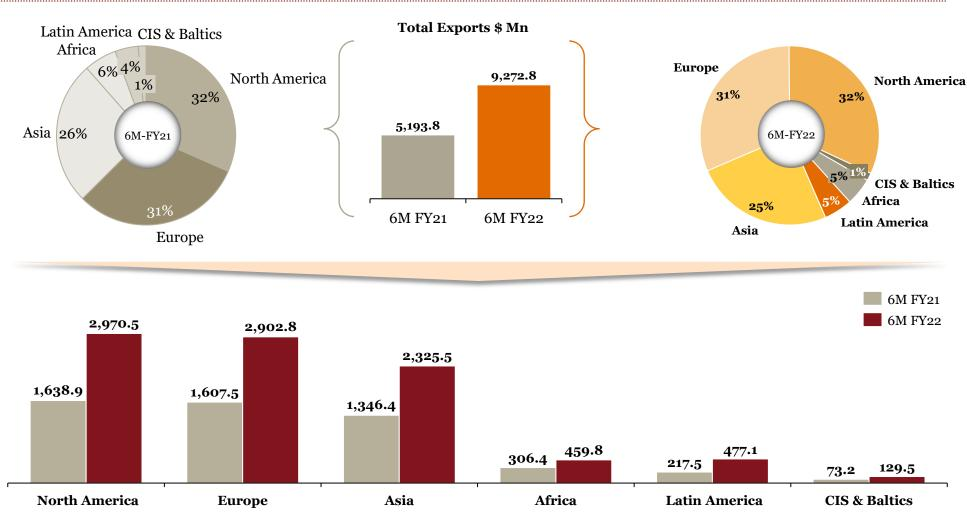
6M-FY 20 vs. 6M-FY 21 vs. 6M-FY 22 Exports



6M-FY 20 vs. 6M-FY 21 vs. 6M-FY 22 Imports

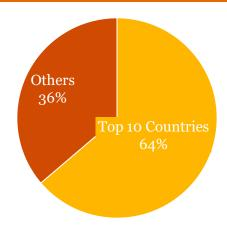


Overview of "Exports" for Indian auto component industry in 6M-FY 22



Key highlights of "Exports" in 6M-FY 22

Top Countries (\$ Mn), 6M-FY 22

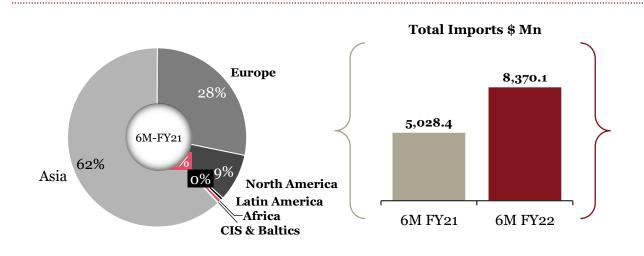


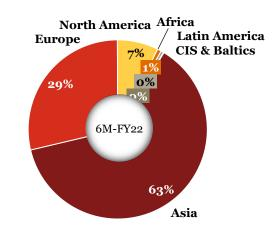
Top 10 Countries	Share of Ex 6M-FY22	Share of Ex 6M-FY21
USA	28%	28%
Germany	8%	8%
Thailand	4%	4%
Turkey	4%	4%
UK	4%	4%
Italy	4%	3%
Brazil	3%	3%
Bangladesh Pr	3%	3%
Mexico	3%	3%
China P Rp	3%	3%

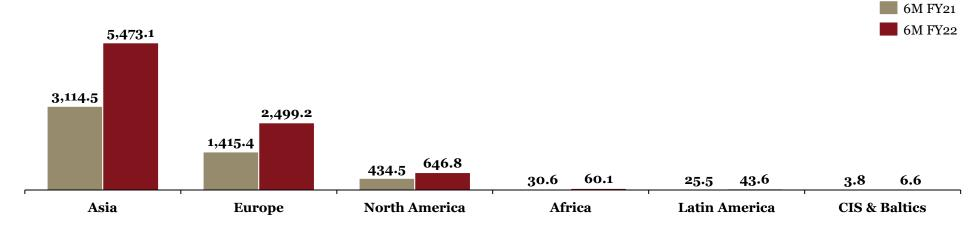
Top HS codes (\$ Mn), 6M-FY 22

HS codes	Value \$ Mn	Description	
87089900			
USA	416.58	Other: Motor vehicle parts (Reservoir for Hydraulic Power	
MEXICO	111.03	Steering Systems+Steering Gear Systems and Parts)	
GERMANY	104.42		
73269099	1		
USA	186.34		
UK	26.75	All Other Articles Of Iron/Steel Nes Forged or stamped but not further worked	
THAILAND	26.13		
85030090	1		
USA	202.97	Other	
GERMANY	18.07	Other	
FINLAND	9.55		
84834000		Gears and gearing, other than toothed wheels, chain sprockets	
USA	152.19	and other transmission elements presented separately; ball or	
BRAZIL	41.49	roller screws; gear boxes and other speed changers, including	
CHINA P RP	35.91	torque converters	
84082020			
THAILAND	165.23	Engines of calinder consists are alice on	
TURKEY	12.54	Engines of cylinder capacity exceeding 250 cc	
ITALY	12.4		
87083000			
USA	141.38	Duckey and some business most though	
GERMANY	23.98	Brakes and servo-brakes; parts thereof	
RUSSIA	17.8		
87085000			
USA	127.74	Drive-axles with differential, whether or not provided with other	
CHINA P RP	21.59	components, non-driving axles; parts thereof	
ITALY	20.79		

Overview of "Imports" for Indian auto component industry in 6M-FY 22

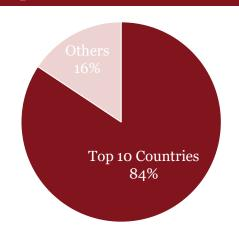






Key highlights of "Imports" in 6M-FY 22

Top Countries (\$ Mn), 6M-FY 22

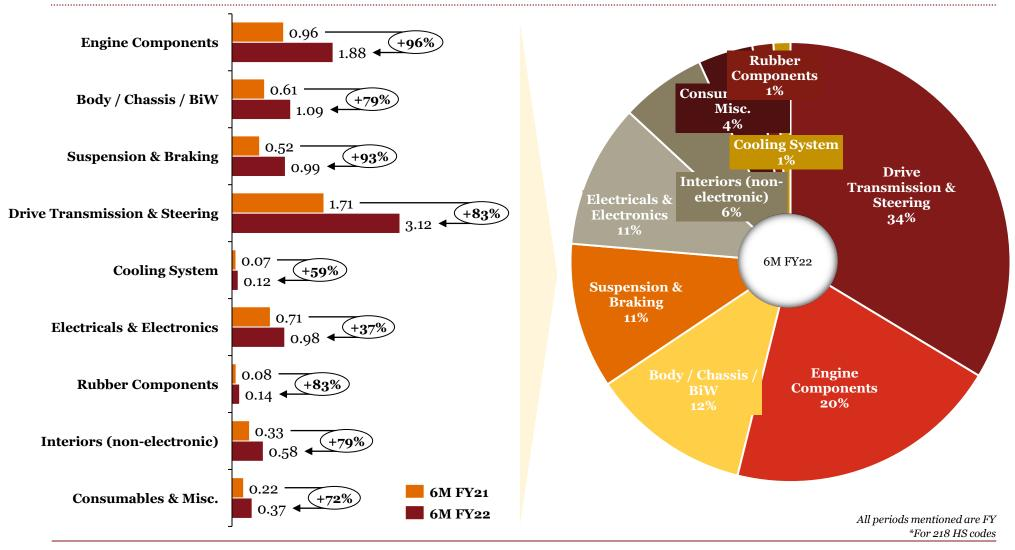


Top 10 Countries	Share of Im 6M-FY22	Share of Im 6M-FY21
China P Rp	27%	27%
Germany	12%	11%
Korea Rp	11%	11%
Japan	9%	8%
USA	7%	8%
Thailand	6%	5%
Singapore	4%	4%
Italy	4%	3%
U K	3%	3%
France	2%	2%

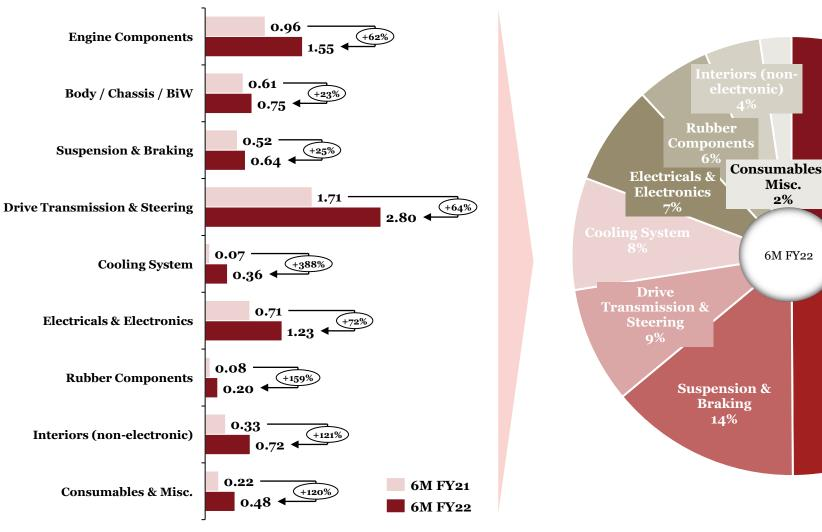
Top HS codes (\$ Mn), 6M-FY 22

HS codes	Value \$ Mn	Description			
87089900					
CHINA P RP	196.89	Other: Motor vehicle parts (Reservoir for Hydraulic Power			
GERMANY	145.03	Steering Systems+Steering Gear Systems and Parts)			
KOREA RP	115.84				
87084000					
KOREA RP	149.94				
JAPAN	136.9	Gear boxes and parts thereof			
USA	65.3				
87141090					
CHINA P RP	162.01	Other			
JAPAN	11.88	Other			
INDONESIA	10.62				
85030090					
CHINA P RP	145.56	Other			
GERMANY	16.95	Other			
SPAIN	9.66				
84314990					
CHINA P RP	115.73	Other: Wheels and Components for Construction and			
KOREA RP	31.77	Earthmoving Equipments			
SWEDEN	14.59				
87082900					
KOREA RP	66.35	Other parts and accessories of bodies (including cabs) :Other			
CHINA P RP	53.17	Other parts and accessories of bodies (including cabs). Other			
GERMANY	37.3				
84073410					
CHINA P RP	90.31	Spark Ignition Reciprocating Piston Engine of a Cylinder for			
SOUTH AFRICA	30.79	motor cars			
KOREA RP	29.12				

Segmentation by product type: Exports (6M FY21 vs 6M FY22)



Segmentation by product type: Imports (6M FY21 vs 6M FY22)

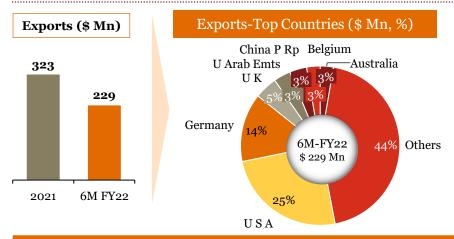


All periods mentioned are FY *For 218 HS codes

Chapter wise detailed analysis

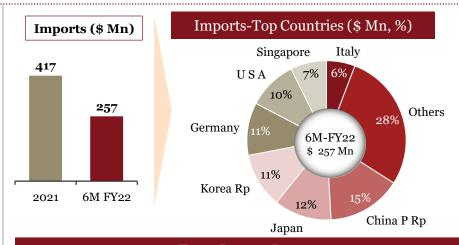
Chap	pter wise detailed analysis	18
1	Chapter 40	19
2	Chapter 73	20
3	Chapter 84	21
4	Chapter 85	22
5	Chapter 87	23
6	Chapter 90	24
 7	Chapter 70,72,68,83,91 & 94	25

Chapter 40Rubber and articles



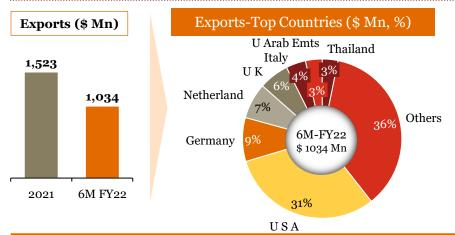
Top 3 Export Items

HS Codes	Description	Value (\$ Mn)	Country	Value (\$ Mn)
	Others : Arcticles of Vulcanized Rubber other than hard rubber		USA	24
40169990		96	Germany	18
			UK	4
	Tubes, Pipes and hoses of vulcnised rubber other than hard rubber: Without fitting	26	USA	12
40093100			Germany	3
			UK	2
			USA	8
40092100	Reinforced or otherwise combined only with metal:	35	Germany	5
	without fittings		China P Rp	4



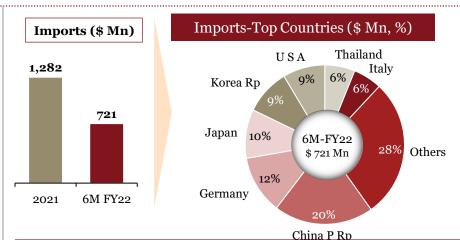
Top 3 Import Items						
HS Codes	Description	Value (\$ Mn)	Country	Value (\$ Mn)		
			China P Rp	15		
40169990	Others : Arcticles of Vulcanized Rubber other than hard rubber	96	Korea Rp	13		
			Germany	11		
	40169330 Rubber seals (Oil seals and the like)	45	Japan	9		
40169330			Korea Rp	6		
			USA	5		
			Japan	5		
40169320	Rubber rings (O-ring)	27	Germany	4		
			USA	3		

Articles of iron or steel



m.		ъ.			
Top	3	$\mathbf{E}\mathbf{x}$	ort	iΙ	tems

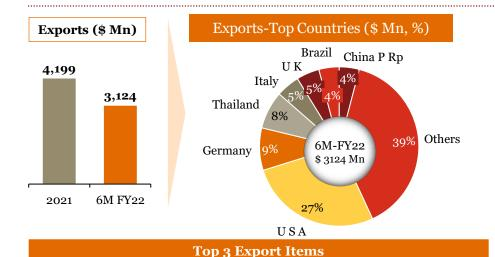
HS Codes	Description	Value (\$ Mn)	Country	Value (\$ Mn)
		89	Netherland	17
73072100	73072100 Other, of stainless steel : Flanges		USA	12
			Germany	10
0	Threaded articles: Other screws and bolts, whether or not with their nuts or washers	185	Netherland	32
73181500			USA	26
	nuts of washers		Germany	24
	All Other Articles Of Iron/Steel Nes		USA	186
72260000	73269099 Forged or stamped but not further worked	440	UK	27
/3209099			Thailand	26



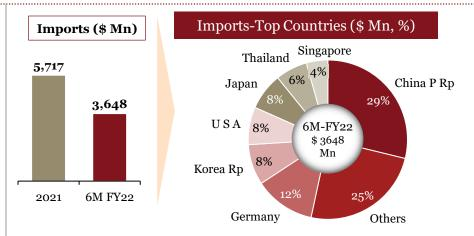
Top 3 Import Items

HS Codes	Description	Value (\$ Mn)	Country	Value (\$ Mn)
	All Other Articles Of Iron/Steel Nes		China P Rp	65
73269099	Forged	302	USA	32
	or stamped but not further worked	Germany	25	
	Threaded articles: Other screws		China P Rp	34
73181500	and bolts, whether or not with their nuts or washers	178	Korea Rp	25
	nuts of washers		Germany	(\$ Mn) 65 32 25 34
			Japan	15
73181900	Threaded articles : Other	52	China P Rp	13
			Germany	25 34 25 19 15

Machinery and mechanical appliances, electrical equipment, sound recorders and reproducers, television image and sound recorders. and reproducers, and parts

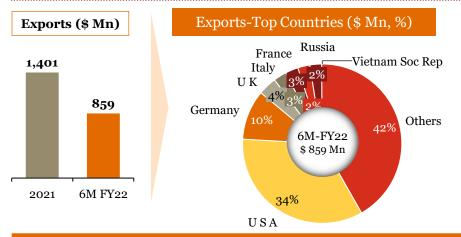


HS Codes	Description	Value (\$ Mn)	Country	Value (\$ Mn)
	Engines of cylinder capacity exceeding		Thailand	165
84082020	250 cc	212	Turkey	13 12
			Italy	12
			USA	92
84099990	Other parts of diesel engine: Other	233	UK	26
			Italy	20
			USA	152
	Gears and gearing, other than toothed		Brazil	41
84834000	wheels, chain sprockets and other transmission elements presented separately; ball or roller screws; gear boxes and other speed changers, including torque converters	372	China P Rp	36



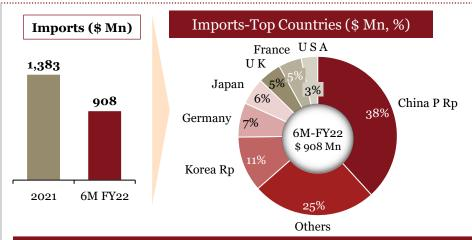
Top 3 Import Items					
Description	Value (\$ Mn)	Country	Value (\$ Mn)		
Other : Wheels and Components for		China P Rp	116		
	228	Korea Rp	32		
Equipments		Sweden	15		
Gears and gearing, other than		China P Rp	88		
		Germany	88		
presented separately; ball or roller screws; gear boxes and other speed changers, including torque converters	213	Italy	19		
		Germany	66		
,	248	USA	43		
apparatus for intering		China P Rp	116 32 15 88 39 19		
	Other: Wheels and Components for Construction and Earthmoving Equipments Gears and gearing, other than toothed wheels, chain sprockets and other transmission elements presented separately; ball or roller screws; gear boxes and other speed changers, including torque	Other: Wheels and Components for Construction and Earthmoving Equipments Gears and gearing, other than toothed wheels, chain sprockets and other transmission elements presented separately; ball or roller screws; gear boxes and other speed changers, including torque converters Other: Parts of Machinery and	Other: Wheels and Components for Construction and Earthmoving Equipments Gears and gearing, other than toothed wheels, chain sprockets and other transmission elements presented separately; ball or roller screws; gear boxes and other speed changers, including torque converters Other: Parts of Machinery and apparatus for filtering China P Rp Korea Rp China P Rp Germany Italy Germany USA		

Electrical machinery and equipment and parts thereof



Top 3 Export Items

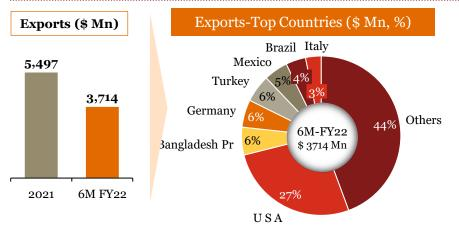
HS Codes	Description	Value (\$ Mn)	Country	Value (\$ Mn)
			USA	203
85030090	Other	311	Germany	18
			Finland	10
	Starter motors and dual purpose		Germany	27
85114000	starter inotors and dual purpose starter-generators	109	USA	23
			UK	10
85443000	Ignition wiring sets and other wiring		UK	17
	sets of a kind used in vehicles, aircraft	125	USA	17
	or ships		France	12



Top 3 Import Items

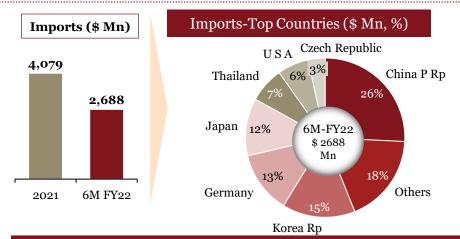
HS Codes	Description	Value (\$ Mn)	Country	Value (\$ Mn)
		China P Rp	146	
85030090	Other	222	Germany	17
			Spain	10
			China P Rp	44
85129000	Parts	100	Korea Rp	23
			Taiwan	7
			China P Rp	47
85013119	DC motors :Other	86	Japan	8
			Germany	6

Vehicles other than railway or tramway rolling - stock, and parts and accessories



Top 3 Export Items

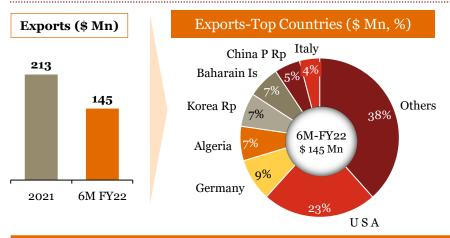
HS Codes	Description	Value (\$ Mn)	Country	Value (\$ Mn)
	D 1 1 1 1 1 1		USA	141
87083000	Brakes and servo-brakes; parts thereof	307	Germany	24
	CHO COT		Russia	18
	Other: Motor vehicle parts		USA	417
87089900	(Reservoir for Hydraulic Power	1526	Mexico	18 417 111 104
87089900	Steering Systems+Steering Gear Systems and Parts)	1520	Germany	
87141090	_		Banglades h Pr	128
	Other	318	Indonesia	19
			Brazil	17



Top 3 Import Items

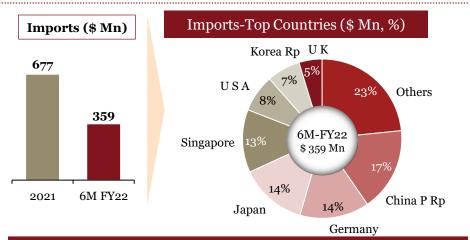
HS Codes	Description	Value (\$ Mn)	Country	Value (\$ Mn)
	Other: Motor vehicle parts		China P Rp	197
87089900	(Reservoir for Hydraulic Power	909	Germany	145
, ,,	Steering Systems+Steering Gear Systems and Parts)		Korea Rp 1	116
			Korea Rp	150
87084000	Gear boxes and parts thereof	559	Japan	137
			USA	(\$ Mn) 197 145 116 150
			Korea Rp	66
87082900	Other parts and accessories of bodies (including cabs):Other	252	China P Rp	53
	cubb) to the		Germany	145 116 150 137 65 66 53 37

Optical, photographic, cinematographic, measuring, checking, precision, medical or surgical instruments and apparatus; parts and accessories





HS Codes	Description	Value (\$ Mn)	Country	Value (\$ Mn)
	0 1		Korea Rp	4
90292020	Speedometers, non- electrical	6	Vietnam Soc Rep	0.37
	Ciccurcai		Bangladesh Pr	0.26
	Other optical instruments		USA	14
	and appliances :Parts and		Germany	9
90319000	90319000 accessories (Measuring & Checking Insturments - Sensors)	33	Ireland	1
			USA	19
90328990	Other	102	Algeria	10
			Baharain Is	9

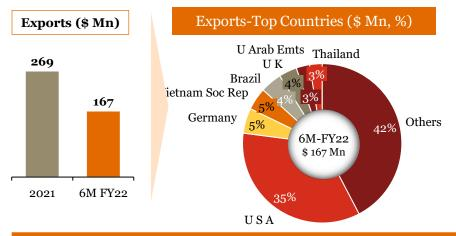


Top 3 Import Items

HS Codes	Description	Value (\$ Mn)	Country	Value (\$ Mn)
			China P Rp	49
90328990	Other	249	Singapore	42
			Germany	32
	Other optical instruments and		Japan	24
90319000	appliances :Parts and accessories (Measuring & Checking	103	Germany	18
	Insturments -Sensors)		China P Rp	12
		Switzerlan	Switzerland	1
90158030	Geophysical instruments	3	Australia	1
			Singapore	1

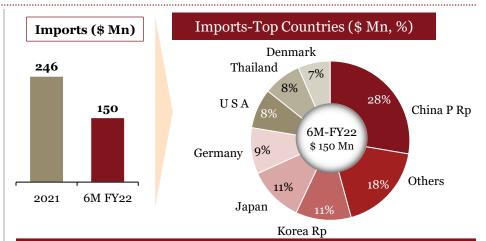
Chapter 70, 72, 68, 83, 91 & 94

Multiple Chapters



Top 3 Export Items

HS Codes	Description	Value (\$ Mn)	Country	Value (\$ Mn)
	_ , , , , , , , , , , , , , , , , , , ,		USA	14
68138100	Brake linings and pads (Not containing Asbestos)	32	Canada	1
	containing rispestos)		USA 14 Canada 1 Egypt A Rp 1 USA 22 UK 2 France 1 USA 9	1
			USA	22
70099200	Other : Framed	33	UK	2
			France	1
83012000			USA	9
	Locks of a kind used for motor vehicles	35	UK	3
	Venicies		Thailand	3



Top 3 Import Items

HS Codes	Description	Value (\$ Mn)	Country	Value (\$ Mn)
			China P Rp	9
94012000	Seats of a kind used for motor vehicles	28	Thailand	7
			UK	9 7 3 9 4 1 7 3
			Japan	9
68138900	Not containing asbestos - Other	17	Denmark	4
			USA	(\$ Mn) 9 7 3 9 4 1 7
			Korea Rp	7
83023090	Other	18	China P Rp	3
			Germany	3



Disclaimer

This document has been prepared solely for [ACMA] Automotive Component Manufacturers Association of India, being the express addressee to this document. PwC does not accept or assume any liability, responsibility or duty of care for any use of or reliance on this document by anyone, other than (i) ACMA, to the extent agreed in the relevant contract for the matter to which this document relates (if any), or (ii) as expressly agreed by PwC in writing in advance.

This publication has been prepared for general guidance on matters of interest only, and does not constitute professional advice. You should not act upon the information contained in this publication without obtaining specific professional advice. No representation or warranty (express or implied) is given as to the accuracy or completeness of the information contained in this publication, and, to the extent permitted by law, PwC, its members, employees and agents accept no liability, and disclaim all responsibility, for the consequences of you or anyone else acting, or refraining to act, in reliance on the information contained in this publication or for any decision based on it.

This publication contains certain examples extracted from third party documentation and so being out of context from the original third party documents; readers should bear this in mind when reading the publication. The copyright in such third party material remains owned by the third parties concerned, and PwC expresses its appreciation to these companies for having allowed it to include their information in this publication. For a more comprehensive view on each company's communication, please read the entire document from which the extracts have been taken. Please note that the inclusion of a company in this publication does not imply any endorsement of that company by PwC nor any verification of the accuracy of the information contained in any of the examples.

This publication contains various companies' forward looking statements, which by their nature involve numerous assumptions, inherent risks and uncertainties, both general and specific, and risks that predictions, forecasts, projections and other forward looking statements will not be achieved. We caution readers of this publication not to place undue reliance on these forward looking statements, as a number of important factors could cause actual future results to differ materially from the plans, objectives, expectations, estimates, and intentions expressed in such forward looking statements.

PwC contacts for ACMA Knowledge Partnership

- Kavan Mukhtyar, Partner & Leader-Automotive, PwC India kavan.mukhtyar@in.pwc.com / +912261198735
- Somnath Chatterjee, ACMA Knowledge Partnership Manager –somnath.chatterjee@in.pwc.com / +91124620724