
Notification of PCB/PCBA under CRO

Types Printed Circuit Board(s)

Bare PCB



Covered under ITA

Populated PCB or PCB assembly (PCBA) :



PCBA of products non ITA are open for duty

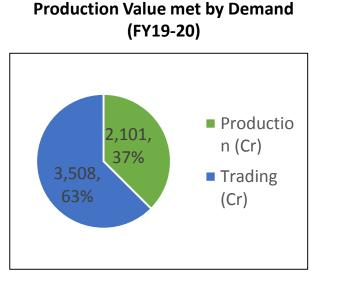
¹¹³⁵P²C^B^{*}S^T SEC^{TI}[®] Market Size and Production

As per Industry (FY19-20)

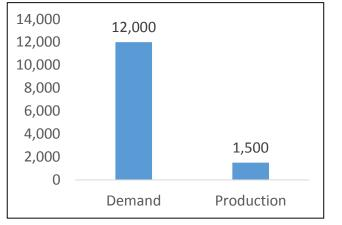
| Catagory | Global Market Size | | Domestic Market Size | | Domestic Production | |
|----------|--------------------|-------------|----------------------|-------------|---------------------|-------------|
| Category | Value (Cr) | Volume (Mn) | Value (Cr) | Volume (Mn) | Value (Cr) | Volume (Mn) |
| PCB's | 4,55,000 | - | 12,000 | - | 1,500 | - |

As per GSTN (FY19-20)

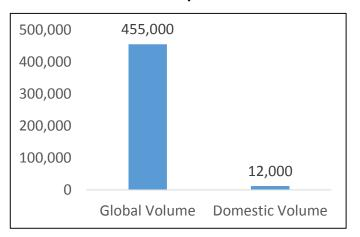
| Product Production Value (Cr) | | Demand Value (Cr) | |
|-------------------------------|-------|-------------------|--|
| PCB's | 2,101 | 5,608 | |



Domestic Demand Vs Domestic Production (Value in Crores)



Global Vs Domestic Market Size (Value in Crores)

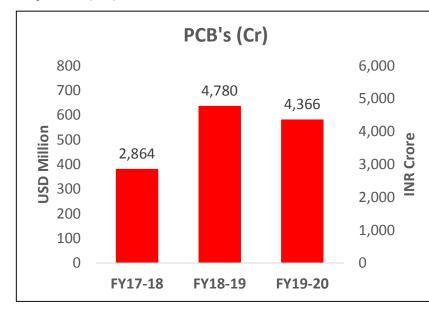




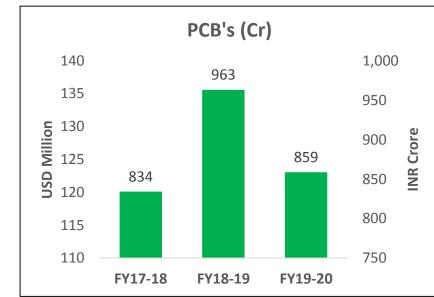
1135 PCB'S-Import and Exports

| | | Import (Cr) | | | Export (Cr) | | |
|-------------|------------------|-------------|---------|---------|-------------|---------|---------|
| HS Code | Description | FY17-18 | FY18-19 | FY19-20 | FY17-18 | FY18-19 | FY19-20 |
| 85340000 | Printed Circuits | 2,864 | 4,780 | 4,366 | 834 | 963 | 859 |
| PCB's Total | | 2,864 | 4,780 | 4,366 | 834 | 963 | 859 |

Imports (Cr)



Exports (Cr)



Top Countries - Import

| Country | % Share |
|-----------|---------|
| China | 44% |
| Hong Kong | 30% |
| Korea | 9% |
| Thailand | 3% |
| Taiwan | 3% |

Top Countries - Export

| Country | % Share |
|---------|---------|
| Austria | 38% |
| U S A | 21% |
| France | 10% |
| Mexico | 6% |
| Germany | 4% |

% Growth (Value)

| | 2018-19 | 2019-20 |
|--------|---------|---------|
| Import | 67% | -9% |
| Export | 15% | -11% |

* Import/Export values above are taken from DGCIS website.

PCBA(s)

- PCBAs are used across the sectors.
- The PCBA of some electronic items are classified under 85177010, 85299090, 85049090, 84733099, 85229000 etc.
- The Several PCBA are not classified as parts of respective equipment e.g. consumer electronics, medical electronics and hence the import data of PCBA is not explicit.
- The import export data for such categories are placed at annex. However the percentage of PCBA in total is not clear.

PCBAS for electronic items – Market Size and Production

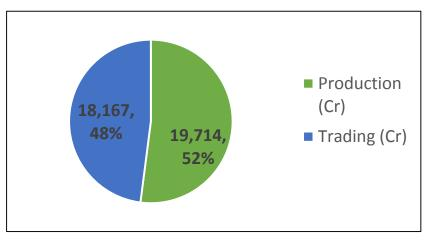
As per Industry (FY19-20)

| Catagoriu | Global Market Size | | Domestic Market Size | | Domestic Production | |
|-----------|--------------------|-------------|----------------------|-------------|---------------------|-------------|
| Category | Value (Cr) | Volume (Mn) | Value (Cr) | Volume (Mn) | Value (Cr) | Volume (Mn) |
| PCBAs | - | - | - | - | - | - |

As per GSTN (FY19-20)

| Product | Production Value (Cr) | Demand Value (Cr) |
|---------|-----------------------|-------------------|
| PCBAs | 19,714 | 37,881 |

Production Value met by Demand (FY19-20)



Source: GSTN

¹¹³⁵ PCBASE for electronic items – Import and Exports

| HS Code | Description | Import (Cr) | | | Export (Cr) | | |
|-------------|---|-------------|---------|---------|-------------|---------|---------|
| | | FY17-18 | FY18-19 | FY19-20 | FY17-18 | FY18-19 | FY19-20 |
| 84733099 | *Others: Computer Cabinet Parts, Chassis, Graphics Card, Ram, Etc. | 3,016 | 3,300 | 3,276 | 449 | 306 | 291 |
| 85049090 | Prts Of Othr Electric Pwr Mchnry Of Hd 8504 | 2,052 | 3,205 | 3,266 | 491 | 614 | 786 |
| 85177010 | Populated Pcbs Of Mobile Phone And Telecom Equipment | 31,304 | 14,686 | 4,945 | 286 | 510 | 1,045 |
| 85229000 | Music System Parts, Dvr Parts, Car Audio Parts | 316 | 363 | 443 | 5 | 7 | 3 |
| 85299090 | Parts Of Telecom Equipment'S And Television Sets | 8,724 | 9,197 | 9,324 | 433 | 649 | 961 |
| PCBAs Total | | 45,411 | 30,752 | 21,254 | 1,664 | 2,086 | 3,087 |

Top Countries - Import

| Country | % Share |
|-----------|---------|
| China | 51% |
| Hong Kong | 15% |
| Vietnam | 8% |
| Taiwan | 4% |
| Malaysia | 3% |

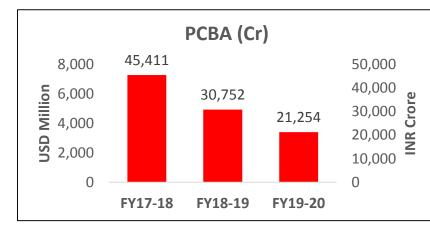
Top Countries - Export

| Country | % Share |
|---------|---------|
| China | 26% |
| U S A | 21% |
| France | 7% |
| Israel | 7% |
| Belgium | 5% |

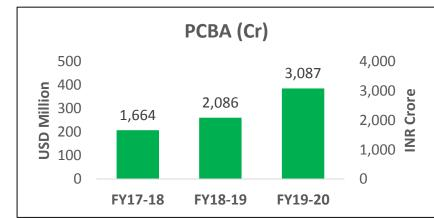
% Growth (Value)

| | 2018-19 | 2019-20 |
|--------|---------|---------|
| Import | -32% | -31% |
| Export | 25% | 48% |

Imports (Cr)







* Import/Export values above are taken from DGCIS website.

Concerns

- PCB / PCBA are one of the items having major imports .
- PCB has been included in the list of 371 items identified by Dept of Commerce for imposition or TR.
- Since it is basic building block for every electronic item, ensuring its safety is utmost important.
- The most common hazard by substandard PCB is fire hazard.
- Earlier, (October, 2019) MeitY had consulted industry for imposition of TR on bare PCB. Industry has opposed the move indicating that it would create inverted kind of regulation wherein the bare PCB are regulated but populated PCBs are not regulated.
- The Hon'ble CIM has desired to impose import licensing measure on PCBAs. However, the industry opposed the move.
- The Department of Commerce has suggested to impose horizontal regulation on PCB and PCBAs wherein all types of PCB/ and PCBA would be included in the regulation.

Proposal

- Inclusion of PCB and PCBA under the schedule of "Electronics and Information technology Goods(requirement of Compulsory Registration) Order, 2012" for compliance of IS/IEC 60695: 2013 Part 11 section 10 (Fire Hazard testing).
- This will applicable for each PCB /PCBA independently manufactured /imported.

Thank you