Quarterly vehicle industry performance – FY22 Prepared for ACMA

Strictly private and confidential

April 2022





Contents

Executive Summary	
Segment-wise FY 22 Industry Performance	

To navigate this report on-screen (in pdf format)

 $From \, any \, page-click \, on \, the \, section \, title \, in \, the \, header \, navigation \, bar$

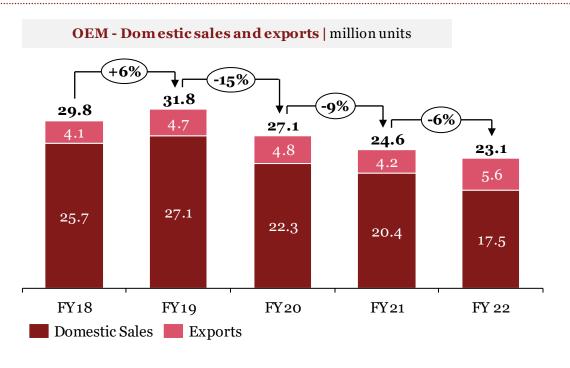
From this Contents page – click on the title of the section or sub-section

From the contents listing on any section divider – click on the title of the sub-section

This proposal does not constitute a contract to perform services. Final acceptance of this engagement by PricewaterhouseCoopers is contingent upon successful completion of PricewaterhouseCoopers' acceptance procedures. Any engagement arising out of this proposal will be subject to the execution of our formal engagement contract, including our standard terms and conditions and fees and billing rates established therein.

Executive Summary

Automotive industry performance overview FY22



Indian automotive domestic sales and exports shrank at an overall CAGR of 6% over last 5 years.

Sluggish demand in tractors & 2-wheelers; Strong growth in exports



Declining consumer demand in rural areas due strong income impact during covid



 $Exports \, rose \, significantly \, due \, to \, strong \, global \, demand \, \& \, international \, market \, focus \, of \, OEMs$

Vehicle segment	Dom. Sales Y-o-Y FY 21 vs. FY 22	Exports Y-o-Y FY21 vs. FY22
₹	▼ 11%	▲ 35%
	▲ 13%	▲ 43%
	▲ 26%	▲ 83%
6	▼ 6%	▲ 45%
	▲ 19%	▲ 27%
TOTAL	▼ 6%	▲ 36%

Key Updates

Past Trends

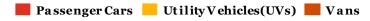
- Record-high retail fuel prices globally caused by supply disruptions forced the govt. to slash taxes on petrol and diesel and triggered renewed interest in EVs.
- Lack of supply in the PV market due to chip shortages and unusually weak demand for 2Ws meant that India saw its worst festive season in almost a decade.
- Reduced expenditure on marketing during the holiday season by OEMs and retailers due to supply chain woes.
- Prioritization of personal mobility over shared mobility will continue until a return to normalcy from the COVID-19 pandemic.
- The ongoing semiconductor shortage crisis impacted production numbers of CVs, 2Ws and PVs by 15-20% by the end of the previous calendar year and is expected to continue to do so in 2022, especially since vehicles are becoming increasingly more reliant on semiconductors due to higher electrification.

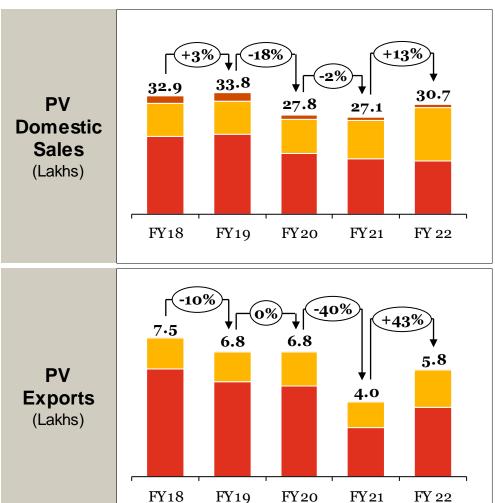
Going Forward

- Inflationary cost pressures stemming from high commodity costs shall continue well into 2022. OEMs may raise prices in a batched manner
- There is also a threat of cost increases in the PV segment owing to a government mandate on installing every passenger vehicle with 6 airbags
- Geopolitical tensions in Russia-Ukraine region along with covid related lockdowns in China may result in supply chain woes for components players & auto OEMs. Strong demand forecasting coupled with supply chain visibility will be important factors in managing supplies
- Acceptability of EVs continues to increase; 2-wheeler segment poised to witness record sales numbers in fiscal '23 competing with ICE 2-wheeler sales in urban areas
- Rise in orders from global passenger vehicle OEMs; EVs to account for 15-20% of component makers' portfolio in the next 3-4 years

Segment-wise FY 22 Industry Performance

Passenger vehicles





Walket Shale I	1 22
Maruti Suzuki India Ltd	43.38%
Hyundai Motor India Ltd	15.69%
Tata Motors Ltd	12.16%
Mahindra & Mahindra Ltd	7.36%
Other	21.41%

Market Share EV2

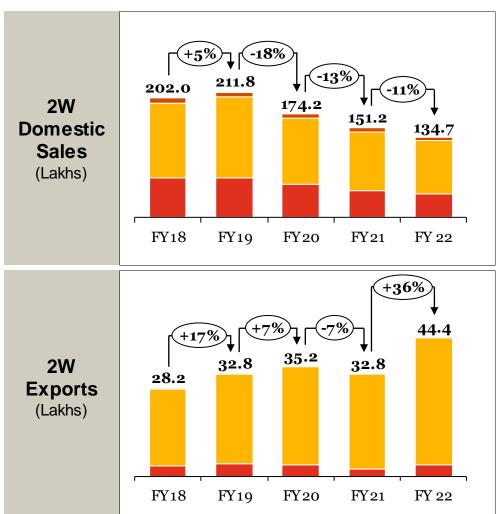
Market Share FY22			
Maruti Suzuki India Ltd	40.78%		
Hyundai Motor India Ltd	22.37%		
Kia Motors India Pvt Ltd	8.80%		
Volkswagen India Pvt Ltd	7.45%		
Other	20.60%		

Key Trends

- Despite chip shortages, PVs recorded growth over previous fiscal due to strong demand for personal mobility
- The SUV segment continues record sales growth as OEMs continue to concentrate new model launches in this segment
- The entry level PV segment saw reduced demand as customers in this segment were more wary of spending
- Strong exports were recorded in FY22 as India moves away from its reputation of a small car manufacturer
- Utility vehicles recorded a 46% y-o-y increase in exports.
 Passenger car exports increased by 42%
- Dzire, Baleno, Swift, Seltos & Verna were among the top export models

2 wheelers





Market Share FY22				
Hero MotoCorp Ltd	34.50%			
Honda Motorcycle & Scooter India Pvt Ltd	25.80%			
TVS Motor Company Ltd	15.20%			
Bajaj Auto Ltd	12.20%			
Other	11.80%			
Market Share F	Y22			
Bajaj Auto Ltd	49.40%			
TVS Motor Company Ltd	24.50%			
Honda Motorcycle & Scooter India Pvt Ltd	7.50%			
Hero MotoCorp Ltd	6.80%			

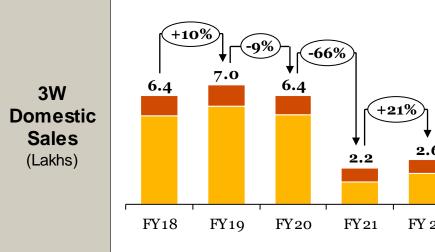
11.80%

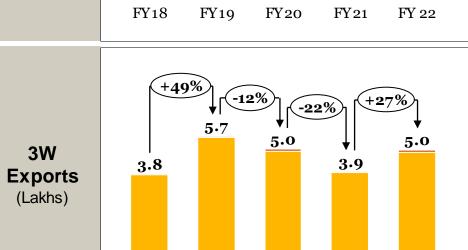
	Key Trends
•	Entry level segments in tier 2 and tier 3 cities saw major sales declines as the rural economy still recovers from the impact on incomes The premium motorcycle segment saw shoots of demand but was affected by supply constraints from ship shortages
•	Indian OEMs' deepening presence in international market has led to healthy exports growth
•	Motorcycles between 100cc to 250cc continue to remain favourites among international customers

Other

3 wheelers

Passenger Carrier Goods Carrier





FY19

FY 20

Market Share Q3 FY22

Bajaj Auto Ltd	61.50%
Piaggio Vehicles Pvt Ltd	16.60%
Mahindra & Mahindra Ltd	11.50%
Atul Auto Ltd	5.50%

Market Share Q3 FY22

4.90%

Other

Bajaj Auto Ltd	61.30%
TVS Motor Company Ltd	32.60%
Piaggio Vehicles Pvt Ltd	5.00%
Force Motors Ltd	0.60%
Other	0.50%

Key Trends

- While sales recovered by 21% YoY, sales volume remains severely impacted as work-from-home & localized lockdowns interrupted demand for short & medium distance travel
- Bajaj Auto continues to dominate the exports market, followed by TVS.
- Exports increased as major international markets for 3Wh saw limited covid impacts
- Rising raw material prices have negatively impacted profit margins of manufacturers, thus leading to a hike in prices of exports

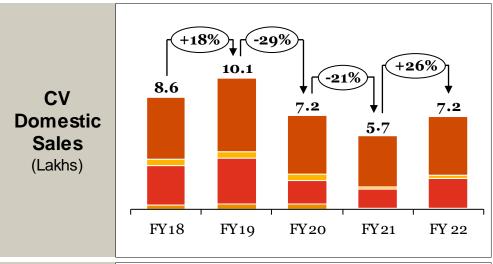
FY18

FY 22

FY 21

Commercial vehicles





CV Exports (Lakhs)	
FY18 FY19 FY20 FY21 FY22	1.0 1.0 0.9 0.9 0.5

Market Share Q3 F	Y22
Tata Motors Ltd	44.58%
Mahindra & Mahindra Ltd	27.42%
Ashok Leyland Ltd	16.37%
VECV-Eicher	6.61%
Other	7.72%

Market Share Q3 FY22				
Tata Motors Ltd	37.49%			
Mahindra & Mahindra Ltd	23.47%			
Isuzu Motors India Pvt Ltd	13.64%			
Ashok Leyland Ltd	11.93%			
Other	13.47%			

Key Trends

- A surge in economic activity led to a healthy sales growth for CV goods manufacturers
- However, work-from-home, localized lockdowns & continuation of social distancing norms have severely impacted the CV passenger segment
- Rising input prices are resulting in increase of retail prices
- The recovery in exports was driven by LCV Goods vehicles as globally, economies opened-up post the 2nd wave
- Exports for Passenger CVs continue struggle due to low capacity utilization of existing vehicle parc internationally

Tractors

Tractors 7.3 Domestic Sales (Lakhs) FY18 FY19 FY 20 FY 21 FY 22

Mar	ket Sh	oro	Ω_2	EV22
iviai	ver 21	lale	Q)	F 1 22

Mahindra & Mahindra Ltd.	40.02%
TAFE	17.98%
International Tractors Ltd.	12.00%
Escorts Ltd.	10.35%
Other	19.65%

Key Trends

- · Muted buying sentiment in rural areas during the latter half of the year oversaw a 6% drop in sales Y-o-Y
- The demand for heavy duty tractors in the 51 hp & above segment saw the heaviest decrease

1.3 **Tractors** 0.9 0.8 **Exports**

FY20

FY19

Market Share Q3 FY22	
International Tractors Ltd.	27.25%
Johndeere	17.58%
TAFE	15.29%
Mahindra & Mahindra Ltd.	13.72%
Other	26.16%

- Agricultural production remained unaffected by COVID-19 lockdowns and restrictions, thus allowing exports of tractors to grow despite covid related concerns
- While growth of exports is driven by the Upto 30 hp segment, volumes are predominantly contributed by Above 51 hp segment

FY18

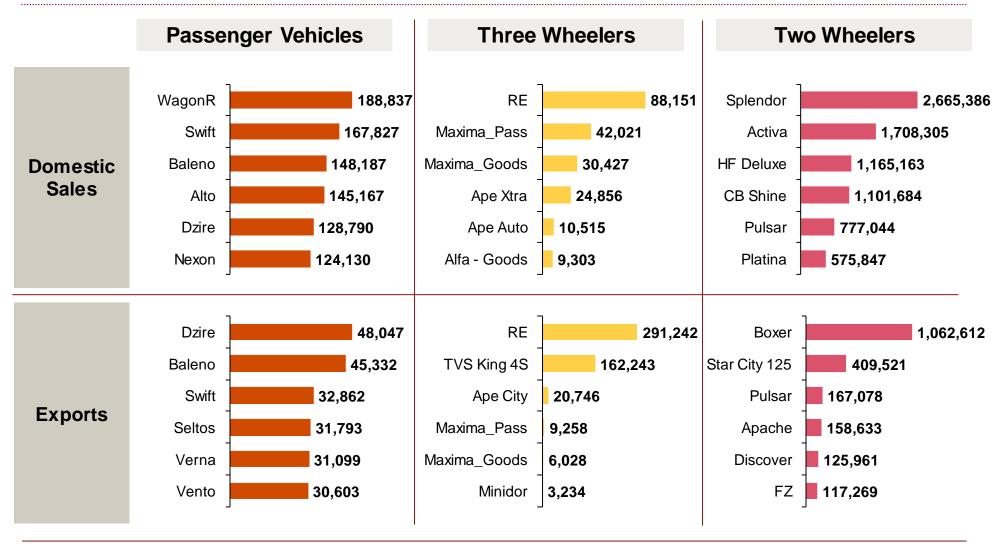
(Lakhs)

FY 22

FY 21

11

FY22 Model-wise Sales





Disclaimer

This document has been prepared solely for [ACMA] Automotive Component Manufacturers Association of India, being the express addressee to this document. PwC does not accept or assume any liability, responsibility or duty of care for any use of or reliance on this document by anyone, other than (i) ACMA, to the extent agreed in the relevant contract for the matter to which this document relates (if any), or (ii) as expressly agreed by PwC in writing in advance.

This publication has been prepared for general guidance on matters of interest only, and does not constitute professional advice. You should not act upon the information contained in this publication without obtaining specific professional advice. No representation or warranty (express or implied) is given as to the accuracy or completeness of the information contained in this publication, and, to the extent permitted by law, PwC, its members, employees and agents accept no liability, and disclaim all responsibility, for the consequences of you or anyone else acting, or refraining to act, in reliance on the information contained in this publication or for any decision based on it.

This publication contains certain examples extracted from third party documentation and so being out of context from the original third party documents; readers should bear this in mind when reading the publication. The copyright in such third party material remains owned by the third parties concerned, and PwC expresses its appreciation to these companies for having allowed it to include their information in this publication. For a more comprehensive view on each company's communication, please read the entire document from which the extracts have been taken. Please note that the inclusion of a company in this publication does not imply any endorsement of that company by PwC nor any verification of the accuracy of the information contained in any of the examples.

This publication contains various companies' forward looking statements, which by their nature involve numerous assumptions, inherent risks and uncertainties, both general and specific, and risks that predictions, forecasts, projections and other forward looking statements will not be achieved. We caution readers of this publication not to place undue reliance on these forward looking statements, as a number of important factors could cause actual future results to differ materially from the plans, objectives, expectations, estimates, and intentions expressed in such forward looking statements.

PwC contacts for ACMA Knowledge Partnership

- Kavan Mukhtyar, Partner & Leader-Automotive, PwC India kavan.mukhtyar@pwc.com/+912261198735
- Akhilesh Oberoi, ACMA Knowledge Partnership Manager akhilesh.oberoi@pwc.com/+911244620724

© 2022 Pricewaterhouse Coopers Private Limited. All rights reserved. In this document, "PwC" refers to Pricewaterhouse Coopers Private Limited (a limited liability company in India), which is a member firm of Pricewaterhouse Coopers International Limited, each member firm of which is a separate legal entity

^{**} This map is not to scale. It is an indicative outline intended for general reference use only.